2007 Stats and Charts

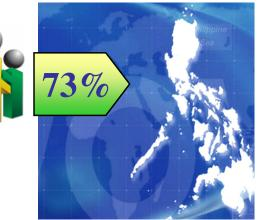


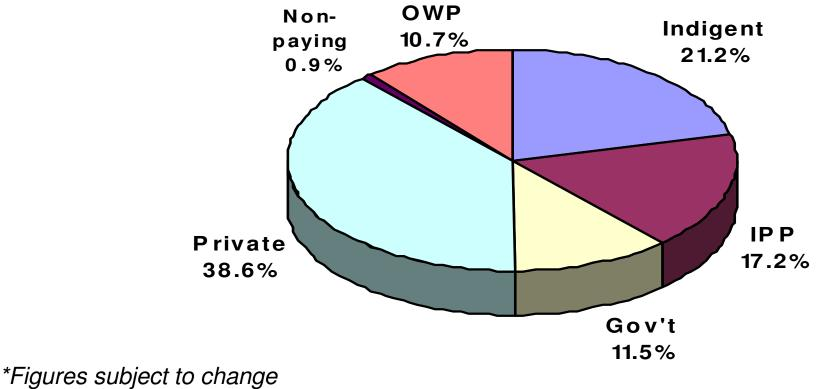
Draft 17 Mar '08

Tracking the Members

Membership Pie (Sector Distribution)

 PhilHealth's active membership coverage is estimated at 64.5 million beneficiaries*. This is 73% of the 2007 projected population.





Note: *As of Dec 2007

Membership by Sector

 Employed sector comprise about half of estimated active membership

Sector	Member	Beneficiaries
Government-Employed*	1.78	7.42
Private-Employed*	7.00	24.86
Sponsored Program (Active) Individually-Paying*	2.72 2.43	13.64 11.07
Non-Paying Program (registered)	0.34	0.57
Overseas Workers Program(registered)	1.59	6.91
Total	15.85	64.47

Note: * Gov't, Private and IPP members are estimated actively-paying members Figures are As of Dec 2007

Tracking the Providers

Accreditation

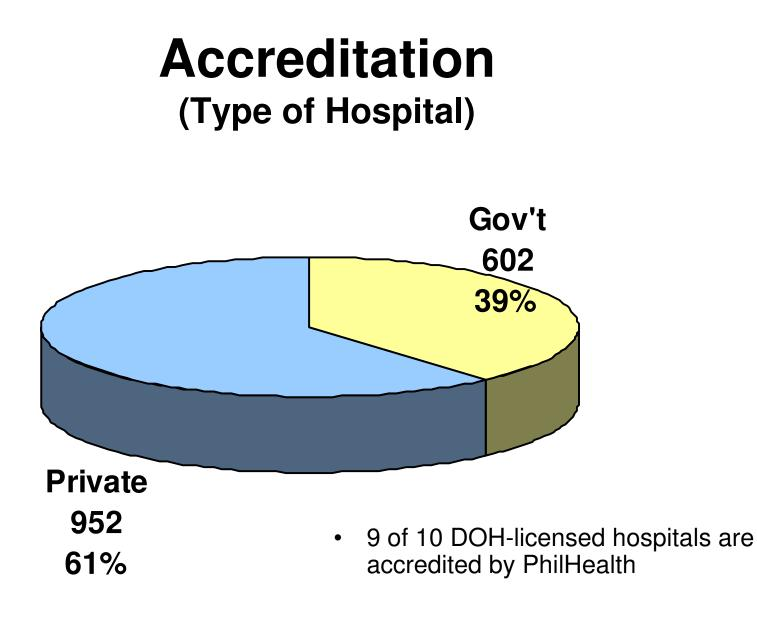
Facilities	Number Accredited		
Hospitals	1,554		
Rural Health Units	1,252		
Authorized Hospitals	88		
Free-standing Dialysis Clinics	30		
TB-DOTs Centers	474		
Maternity Care Clinics	267		
Professionals	21,019		

Hospital Accreditation by Category & Type of Hospital

Cotoromy	Ту	ре	Total	% to
Category	Private	Government	Total	Total
Primary	336	278	614	40%
Secondary	387	239	626	40%
Tertiary	229	85	314	20 %
Total	952	602	1,554	100%
% to Total	61%	39 %	100%	

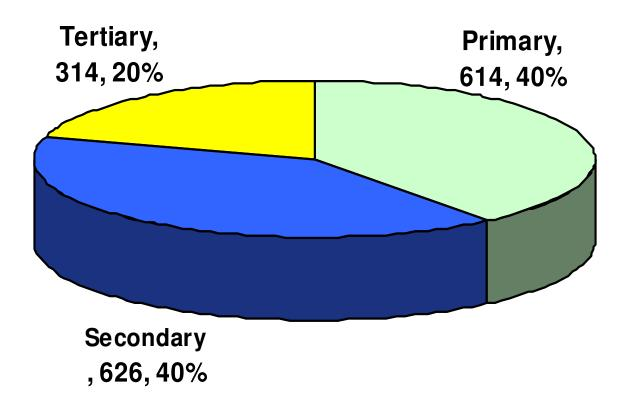
Accredited Hospitals per PRO

	Туре		Category				
PROs	Private	Government	Primary	Secondary	Tertiary	Total	
NCR/Rizal	131	51	24	80	78	182	
NCR-Las Piñas	40	12	4	27	21	52	
NCR-Manila	32	16	4	17	27	48	
NCR-QC	59	23	16	36	30	82	
LUZON	450	273	260	336	127	723	
CAR	16	36	32	15	5	52	
I	72	38	45	44	21	110	
I	32	31	26	30	7	63	
111	120	51	26	112	33	171	
IV-A	81	37	26	64	28	118	
IV-B	70	45	50	49	16	115	
V	59	35	55	22	17	94	
VISAYAS	88	146	99	89	46	234	
VI	23	55	26	34	18	78	
VII	43	51	43	30	21	94	
VIII	22	40	30	25	7	62	
MINDANAO	283	132	231	121	<i>63</i>	415	
IX	40	25	34	24	7	65	
Х	73	36	52	38	19	109	
XI	82	17	64	18	17	99	
XII	73	25	55	30	13	98	
CARAGA	15	29	26	11	7	44	
Total	952	602	614	626	314	1,554	
Percent to Total	61%	39%	40%	40%	20%		



 Private hospitals comprise about 61% of total accredited while the rest are government-owned.

Accreditation (Category of Hospital)



Accreditation

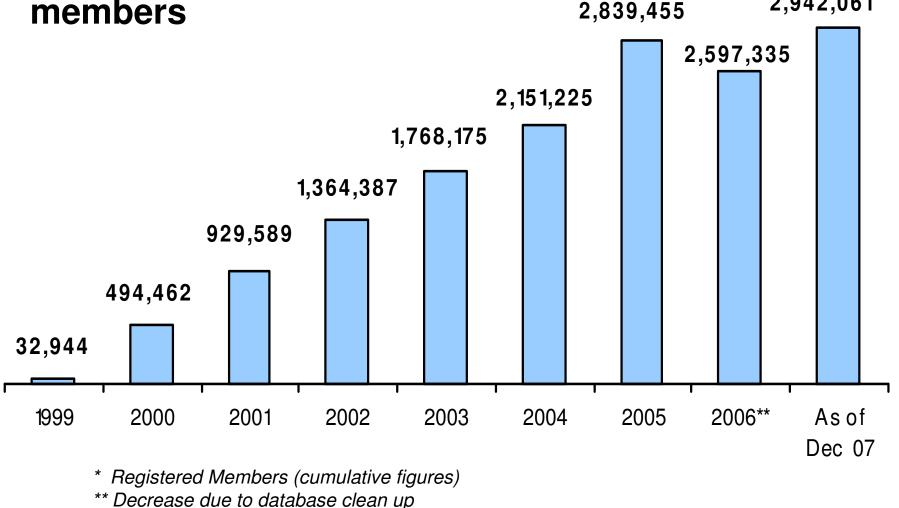
PROs	Rural Health Units	Hospitals Authorized to Provide OPB Services ¹	Free-standing Dialysis Clinics	Maternity Care Clinics	Anti-TB/DOTS Clinic
NCR/Rizal	171	0	15	56	55
Luzon	488	49	12	53	152
CAR	52	0	1	3	28
	95	4	2	4	50
II	32	8	0	0	16
	119	13	4	19	15
IV-A	50	6	1	9	20
IV-B	59	18	2	6	6
V	81	0	2	12	17
Visayas	279	20	1	71	169
VI	106	0	0	33	98
VII	79	9	1	12	42
VIII	94	11	0	26	29
Mindanao	314	19	2	87	98
IX	84	5	0	20	23
Х	74	12	0	26	37
XI	28	0	2	21	16
XII	62	1	0	11	15
CARAGA	66	1	0	9	7
Total	1,252	88	30	267	474

Trending the Charts

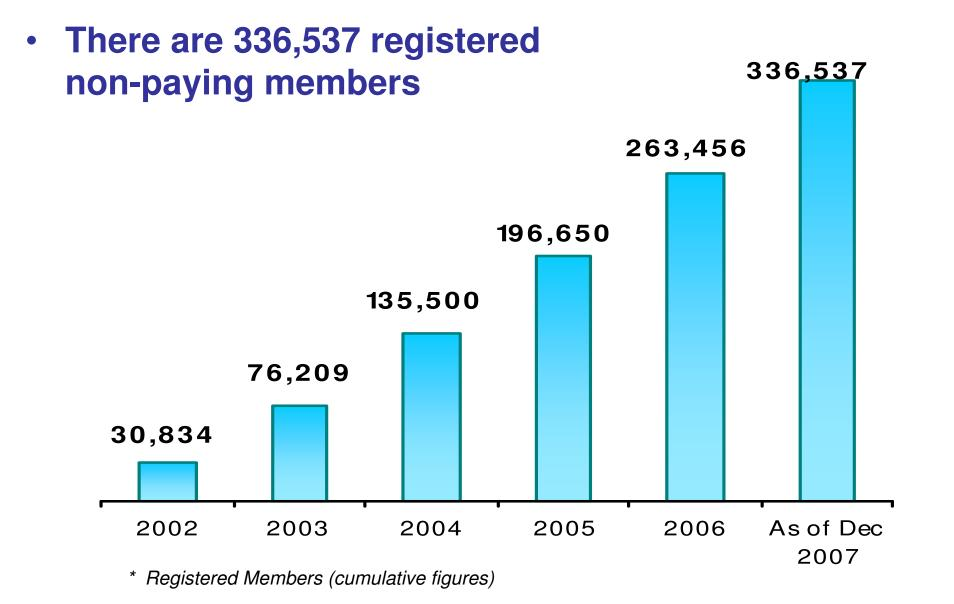
Membership: <u>IPP Members*</u>

2,942,061

 As of December 2007, there are 2.9 M IPP members



Membership: Non-Paying Members*



Membership: Indigent Members

1,260,864

2002

2003

2004

619,014

2001

• There are about **2.7M** indigent families enrolled as of December 2007. This is equivalent to **14M** beneficiaries

6,258,150 4,946,433 2,721,382 2,492,356 1,762,116

2005

2006

2007

* Actively-Enrolled Members (cumulative figures)

86,827

1999

2,904 47,290

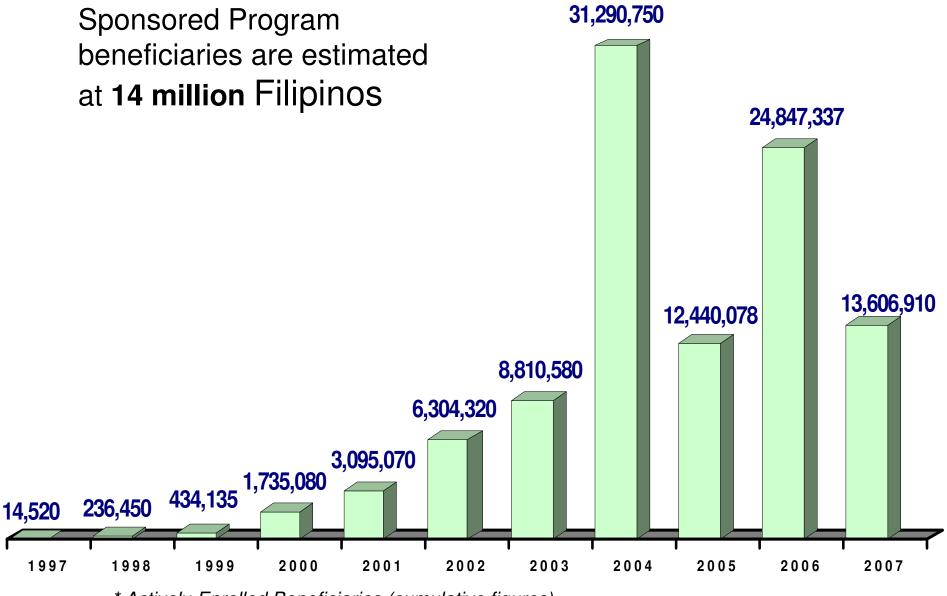
1997

1998

347,016

2000

Membership: Indigent Beneficiaries

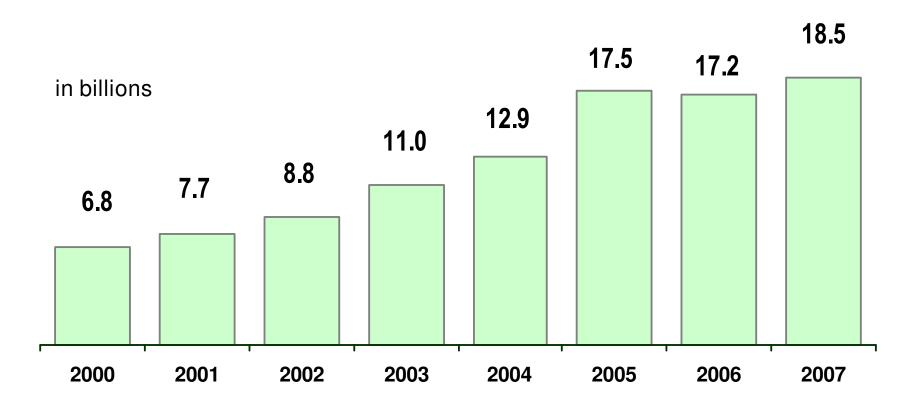


* Actively-Enrolled Beneficiaries (cumulative figures)

Financials

Benefit Payments

- Benefit payments have substantially increased through the years from payments of P6.8 billion pesos in 2000 to more than P18 billion in 2007.
- Benefit payment for 2007 is about 7.3% more than the payment for the same period of the previous year



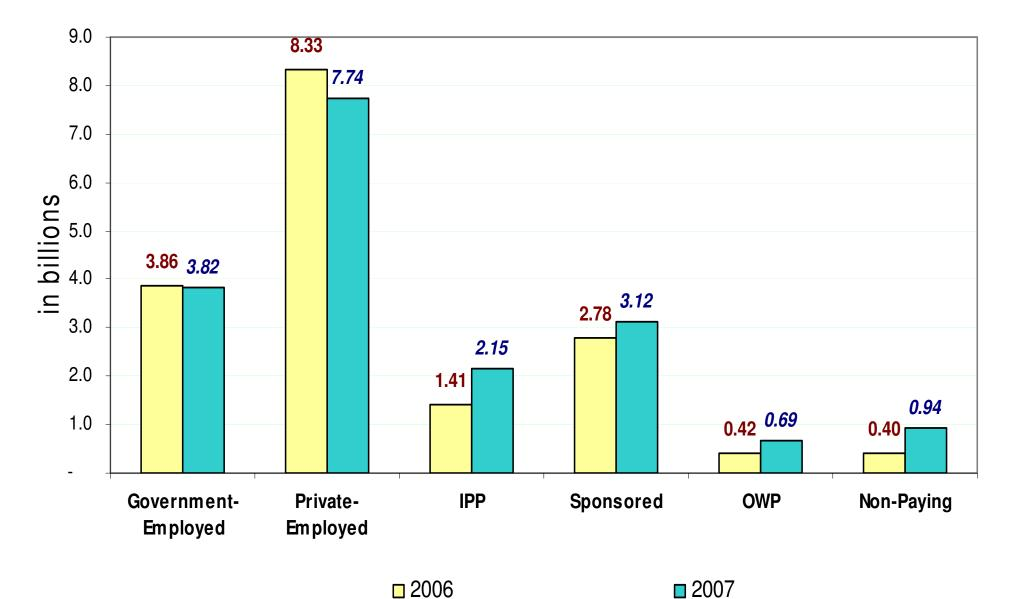
Fund utilization

- For the year 2007, total fund utilization rate is at 78%
- Only the employed sector paid benefits less than the premium collected
- Private sector pays out the biggest chunk of benefits while also bringing in the biggest amount of premium into the fund.

Sector	Collection (in millions)	Benefit Payment (in millions)	% of Benefit Payment to Collection
Government-Employed	4,509.0	3,824.3	85%
Private-Employed	14,575.0	7,739.8	53%
Total Employed	19,084.0	11,564.0	61%
IPP	1,023.9	2,148.1	210%
Sponsored	2,987.0	3,115.9	104%
Non-Paying	-	936.3	
OWP	631.9	686.6	109%
GRAND TOTAL	23,726.7	18,450.9	78 %

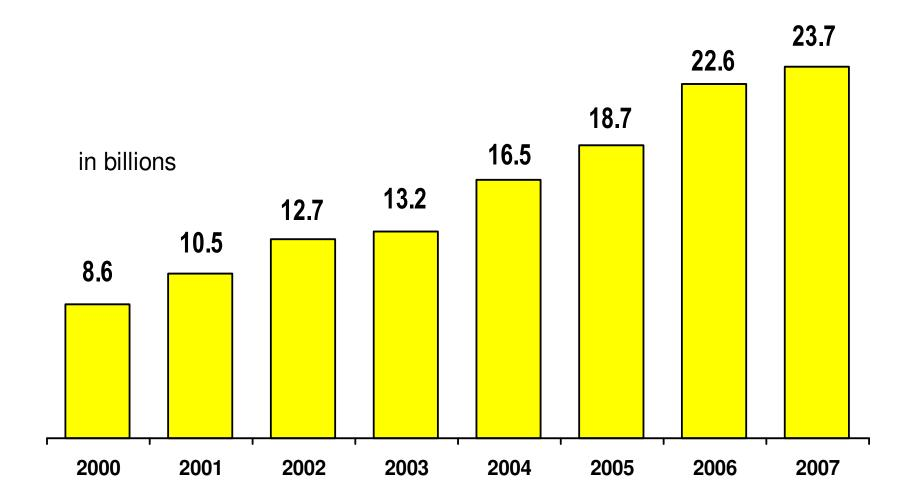
Benefit Payments by Sector

• Private sector benefit payments decreased by 7% while the government decreased slightly by 1%



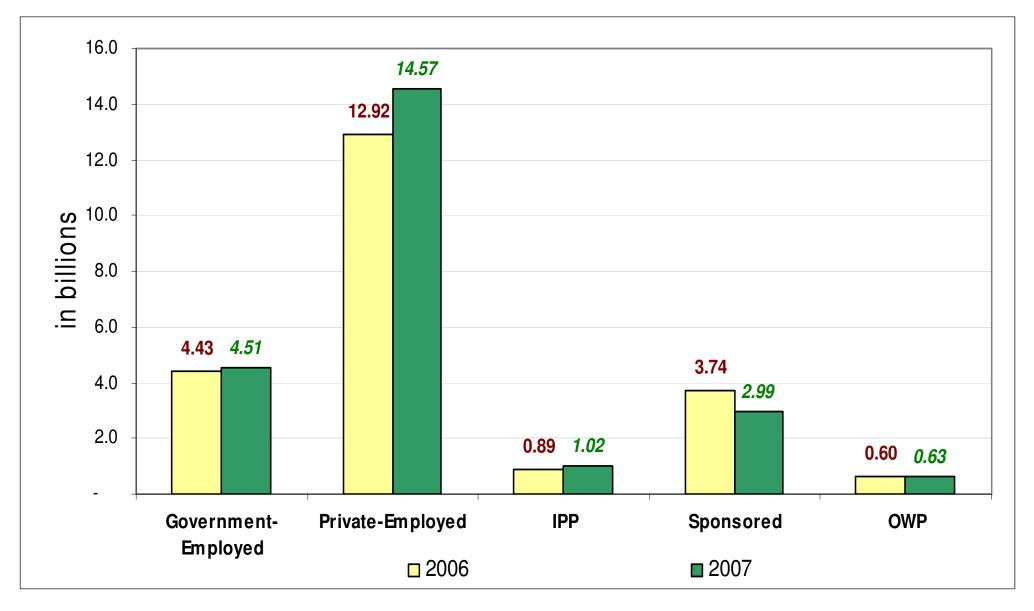
Premium Collection

- Premium collection have increased steadily over the years from P8.6B in 2000 to P22.6B by the end of 2006.
- In 2007, the collections reached P23.7 billion. This is 5% more than the previous year's collection.



Premium Collection by Sector

• Collection for the informal sector and private-employed members increased by 15% and 13%, respectively.



Accredited Collecting Banks/Agencies

	ACA's	Branches
Commercial Banks	27	3,180
Agencies	2	315
Directly Accredited Rural Banks	15	244

44 active collecting agencies/banks 3,739 branches nationwide